CIRCO / VOLO

Thermostatic shower system – 3 functions #91483



Uniplex T.2.3 1/2" thermostatic valve with diverter 2 or 3 way



FEATURES

Solid brass

German made cartridges (diverter cartridge not included) Service check valves / stop valves Optional top outlet 1/2" NPT

Reversible service chek valves with / stop valves

Diverter test cap

1/2" female water inlets/outlets - NPT/sweat

Flow rate: 6.5 gpm (24.6 L/min)

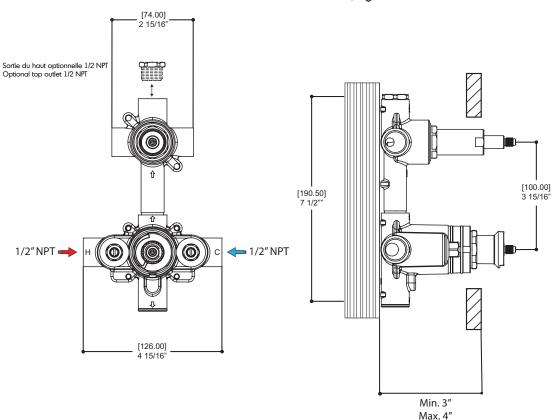
FINISH

Polished chrome (pc)

WARRANTY

Limited lifetime warranty on all cartridges and also on the polished chrome finish. All other components and parts carry a limited five-year warranty.







VOLO-CIRCO # 10893-10883

Uniplex thermostatic valve trim kit with 3- way diverter for #90801 valves



FEATURES

Round trim
Single temperature control
Safety temperature stop, preset at 38°C
German made diverter cartridge included (3-way shared#10893 or 3-way non-shared#10883)
Handles included
Thermostatic valve Uniplex T.2.3 not included

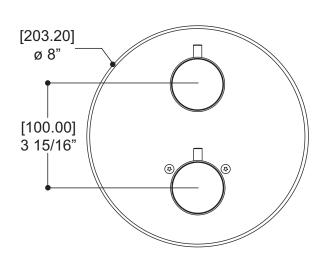
FINISH

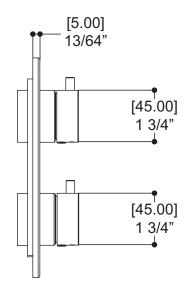
Polished chrome (pc)

WARRANTY

limited lifetime warranty on all cartridges and also on the polished chrome finish. All other components and parts carry a limited five-year warranty.









ROUND ARM #90768



FEATURES

16" round arm (wall installation) Solid brass Round flange 1/2" female water inlet - NPT

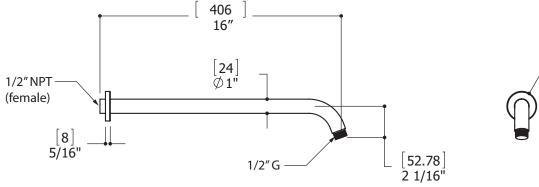
FINISH

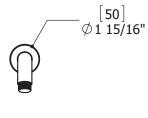
Polished chrome (pc)

WARRANTY

limited lifetime warranty on the polished chrome finish. All other components and parts carry a limited five-year warranty.







4" SHOWER ARM #90858



FEATURES

4" arm (ceiling installation) Solid brass **Round flange**

1/2" female water inlet - NPT

FINISH

Polished chrome (pc)

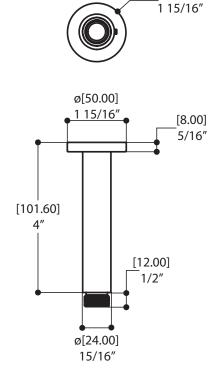
WARRANTY

limited lifetime warranty on the polished chrome finish. All other components and parts carry a limited five-year warranty.

CODE & COMPLIANCE



ø[50.00]





9" RAINHEAD #90813





FEATURES

9" rainhead Single function Swiveling ball joint

Reduced water-efficient flow: 2 gpm (7.5 L/min)

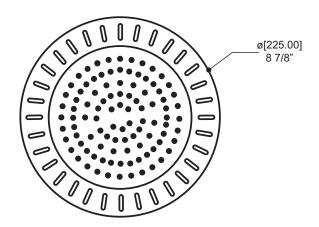
FINISH

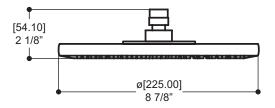
Polished chrome (pc)

WARRANTY

limited lifetime warranty on the polished chrome finish. All other components and parts carry a limited five-year warranty.









ROUND SHOWER RAIL #90840





FEATURES

31.5" stainless steel round rail with adjustable handshower support

Top pivot position adaptable (up to 29 1/2" CC)
Triple function round handshower (rain,massage,mist)
5` double interlock flexible hose, anti-torsion
Reduced water-efficient flow: 1.75 gpm (7.5 L/min)

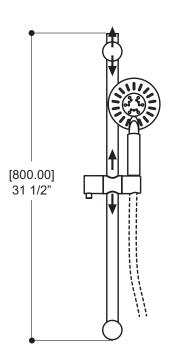
FINISH

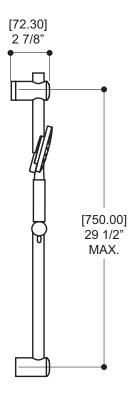
Polished chrome (pc)

WARRANTY

limited lifetime warranty on the polished chrome finish. All other components and parts carry a limited five-year warranty.









ADJUSTABLE WATERWAY #90734



FEATURES

Innovative 5/8" trim adjustment system to elbow installation 1/2" female water inlet - NPT

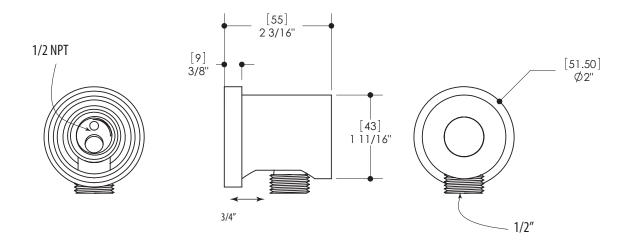
FINISH

Polished chrome (pc)

WARRANTY

limited lifetime warranty on the polished chrome finish. All other components and parts carry a limited five-year warranty.







ROUND TUB SPOUT #90870



FEATURES

Round spout without diverter Solid brass 1/2" female inlet - NPT

FINISH

Polished chrome (pc)

WARRANTY

limited lifetime warranty on the polished chrome finish. All other components and parts carry a limited five-year warranty.



