AQUABRASS

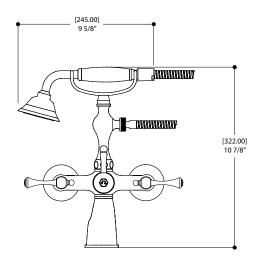
regency 7304

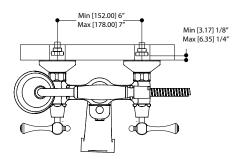
wallmount cradle tub filler with handshower



SPECS AT LARGE

Overall spout projection: 6 5/8" CC spout projection: 3 3/8" Total height: 10 7/8" Flow rate tub filler: 10 gpm Flow rate handshower: 2.5 gpm Mounting hole: 1 3/8"





FEATURES

Solid brass construction
Cascading water flow
Lever diverter valve
Single spray handshower
5' brass hose
Ceramic cartridge # hot ABCA30911 cold ABCA30921
3/4" NPT female connection

FINISHES

Standard

polished chrome (pc) brushed nickel (bn)

Custom

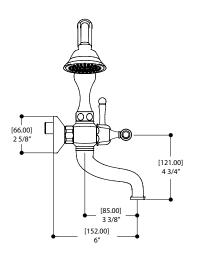
15 custom finishes available (ask your local Aquabrass authorized dealer for details)

WARRANTY

Residential: Limited lifetime warranty to original purchaser

Commercial: Two years warranty

(Complete warranty available at www.aquabrass.com/warranty)



Aquabrass cannot be held responsible for any technical or typographical errors or omissions contained within this document and reserves the right to make changes without prior notice.

Last revision: 08/05/2017 aquabrass.com